- FOR SALE/TO LET
  FOR INDUSTRIAL, DISTRIBUTION
  & COMMERCIAL
- HIGH SPECIFICATION UNITS
  LOCATED DIRECTLY OFF THE EAST
  LANCS ROAD (A580)
- 1 MILE FROM J4 M57 MOTORWAY AND 7 MILES FROM THE M62 MOTORWAY
- PROPOSED 3 UNITS:

UNIT 1 - 73,500 SQ FT (6,828 SQ M) UNIT 2 - 31,500 SQ FT (2,926 SQ M) UNIT 3 - 52,500 SQ FT (4,877 SQ M)

## KNOWSLEY PARK.

M57 KNOWSLEY L34 8HA



project by

CaddickDevelopments. | caddickdevelopments.co.uk

## KNOWSLEY PARK. M57 KNOWSLEY

The site is an extension to Knowsley Industrial Estate prominently situated off the East Lancs Road (A580) Knowsley, which is less than one mile of junction 4 of the M57 and less than 7 miles of junction 6 of the M62. The location allows access to the regional motorway network, bringing Manchester and Liverpool within a 45 and 20 minute drive time respectively.



#### SPECIFICATION ALL BUILDINGS



BREEAM TARGETED EXCELLENT



A RATING



ROOF LIGHTS 15%



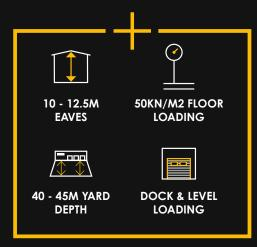
PV ENABLED ROOF & INFRASTRUCTURE




10%

**EV CHARGING POINTS AT 7KW EACH** 

To the remainder a further 20% EV ready charging points i.e ducts in place only







#### SPECIFICATION INDIVIDUAL BUILDINGS

### KNOWSLEY PARK.

#### UNIT 1 73,500 SQFT



70,000 SQFT WAREHOUSE



3,500 SQFT OFFICE



12.5M TO UNDERSIDE OF HAUNCH



50KN/M2 FLOOR LOADING



450 KVA LV METERED POWER SUPPLY



**UPTO 45M YARD DEPTH** 



7 DOCK DOORS, 2 GROUND LEVEL DOCK ACCESS DOORS



10% EV CHARGING SPACES



10% PV PANELS

#### UNIT 2 31,500 SQFT



**30,000 SQFT WAREHOUSE** 



1,500 SQFT OFFICE



10M TO UNDERSIDE OF HAUNCH



50KN/M2 FLOOR LOADING



200 KVA LV METERED POWER SUPPLY



**UPTO 40M YARD DEPTH** 



2 DOCK DOORS, 2 GROUND LEVEL DOCK ACCESS DOORS



10% EV CHARGING SPACES



10% PV PANELS

#### UNIT 3 52,500 SQFT



50,000 SQFT WAREHOUSE



2,500 SQFT OFFICE



10M TO UNDERSIDE HAUNCH



50KN/M2 FLOOR LOADING



300 KVA LV METERED POWER SUPPLY



**UPTO 45M YARD DEPTH** 



4 DOCK DOORS, 2 GROUND LEVEL DOCK ACCESS DOORS

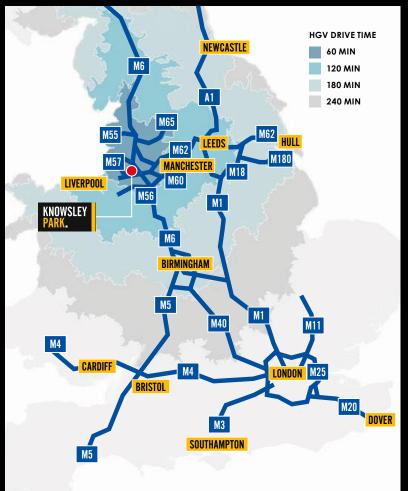


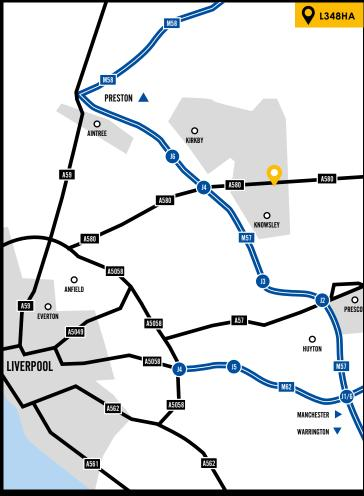
10% EV CHARGING SPACES



10% PV PANELS

#### **LOCATION**





CITY	DRIVE TIME	DISTANCE
LIVERPOOL	27 MINS	8.3 MILES
MANCHESTER	44 MINS	33 MILES
LEEDS	1 HOUR 30 MINS	64.3 MILES
HULL	2 HOURS 30 MINS	120 MILES
BIRMINGHAM	1 HOUR 48 MINS	97 MILES
LONDON	4 HOURS 2 MINS	220 MILES

#### KNOWSLEY BENEFITS FROM EXCELLENT TRAVEL COMMUNICATIONS SUMMARISED AS FOLLOWS:

Knowsley is served by the M57, M56, M62. M58 and M6 making it an excellent strategic distribution location in which to serve the North West of England and wider UK area. The M62 motorway connects Liverpool to Leeds via the M60 orbital motorway.

Liverpool John Lennon Airport is within 12 miles (19km) of Knowsley. It is a hub for Europe's two largest low cost airlines, EasyJet and Ryanair, handling over 5 million passengers in 2018. There are regular scheduled flights to domestic and European destinations, as well as charter flights, to over 60 destinations.

Liverpool has major railway connections with the mainline station being Liverpool Lime Street which is served by Avanti West Coast, as well as regional and local trains, with approximate journey times of 40 minutes to Manchester, 1 hour 30 minutes to Birmingham and 2 hours 12 minutes to London Euston.

The Port of Liverpool is ranked among Britain's major container ports and is the country's major gateway for trade with the United States and Canada, serving more than 100 global destinations. The Seaforth Container Terminal handles nearly 700,000 TEUS (20 ft container units) a year. There has recently been £400m worth of investment to create a new deep-sea container terminal known as Liverpool2 which opened in 2016.



#### AVERAGE WEEKLY EARNINGS

£484.90 pw compared to North West average of £524 pw and £577 pw for UK





#### EMPLOYMENT CATCHMENT

3.5 million people of employment age are within a 45 minute drive of the scheme.



#### EMPLOYMENT IN MANUFACTURING

10.5% compared to the North West average of 8.5% and 8% for the UK



#### WORKING AGE POPULATION

66,750



#### EMPLOYMENT IN TRANSPORTATION & STORAGE

6.1% compared to the North West average of 5.8% and 5% for UK



#### TOTAL POPULATION

111,090



# KNOWSLEY PARK. M57 KNOWSLEY

#### **TERMS**

The unit is available for sale on a freehold basis or To Let on a new FRI lease subject to terms to be negotiated. Bespoke packages are available.

#### **VIEWINGS & SITE VISITS**

By appointment only with the joint agents.



#### **KNOWSLEYPARK.CO.UK**

MISREPRESENTATION ACT: Knight Frank & Savills for themselves and for the vendors or lessors of this property, whose agents they are, give notice that: a) all particulars are set out as a general outline only for the guidance of intending purchasers or lessees, and do not comprise part of an offer or contract: b) all descriptions, dimensions, references to condition and necessary permissions for use and occupation and other details are given in good faith and are believed to be correct but any intending purchasers or tenants should not rely on them as statements or representations of fact but must satisfy themselves by inspection or otherwise as to the correctness of each of them. c) no person in the employment of Knight Frank & Savills has any authority to make any representation or warranty whatsoever in relation to this property. NOV 2022

SAM ROYLE +44 (0) 7793 808 264 sam.royle@knightfrank.com

BRADLEY NORTON +44 (0) 7870 393 145 bradley.norton@knightfrank.com JONATHAN WILLIAMS +44 (0) 7870 18340 jonathan.williams@savills.com

JONATHAN ATHERTON

+44 (0) 1612 447 752

jatherton@savills.com



